

#### **Features**

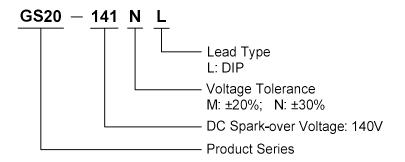
- Approximately zero leaking current before clamping voltage
- Less decay at on/off state
- High capability to withstand repeated lightning strikes
- Low electrode capacitance(≤0.8pF) and high isolation(≥100MΩ)
- Bilateral symmetrical
- Temperature, humidity and lightness insensitive
- RoHS compliant
- Meets MSL level 1, per J-STD-020
- Operating temperature:-40°C~+85°C
- Storage temperature: -40°C~+125°C

## **Applications**

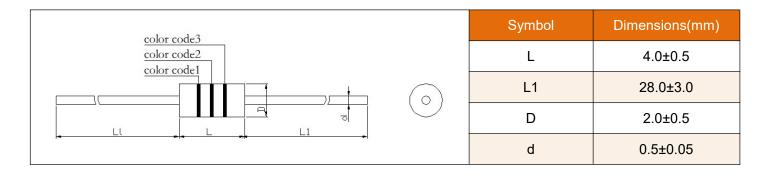
- Power Supplies
- Motor sparks eliminating
- Relay switching spark absorbing
- Data line pulse guarding
- Telephone/Fax/Modem

- High frequency signal transmitters/receivers
- Satellite antenna
- Radio amplifiers
- Alarm systems
- Cathode ray tubes in Monitors/TVs

## Part Number Code



## **Dimensions**





## **Color Code**

Part Number	Color Code 1	Color Code 2	Color Code 3
GS20-141NL	Black	Yellow	-
GS20-201ML	Red	-	-
GS20-301ML	Orange	-	-
GS20-401ML	Yellow	-	-
GS20-501ML	Green	-	-
GS20-601ML	Blue	-	-
GS20-701ML	Purple	-	-

## Electrical Characteristics (T<sub>A</sub>=25°C)

Part Number	DC Spark-over Voltage	Minimum Insulation Resistance		Maximum Capacitance (1KHz-6V <sub>MAX</sub> )	Surge Current Capacity	Surge Voltage Capacity
	Vs	Test Voltage	IR <sub>OHM</sub>	С	@8/20µs	@10/700µs
GS20-141NL	140V±30%	50V	100ΜΩ	0.8pF	500A	2000V
GS20-201ML	200V±20%	100V	100MΩ	0.8pF	500A	2000V
GS20-301ML	300V±20%	100V	100ΜΩ	0.8pF	500A	2000V
GS20-401ML	400V±20%	250V	100MΩ	0.8pF	500A	2000V
GS20-501ML	500V±20%	250V	100ΜΩ	0.8pF	500A	2000V
GS20-601ML	600V±20%	250V	100ΜΩ	0.8pF	500A	2000V
GS20-701ML	700V±20%	250V	100ΜΩ	0.8pF	500A	2000V

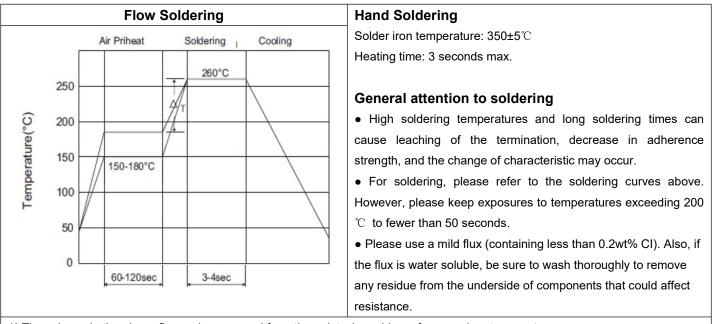


## **Test Methods and Results**

Items	Test Method	Standard
DC Spark-over Voltage	the DC spark-over voltage ascend up within 500V/s. Test current is 0.5mA max.	Meet specified value
Minimum Insulation Resistance	across the terminal at regular voltage. But the test voltage doesn't over the DC spark-over voltage.	Meet specified value
Maximum Capacitance	by applying a voltage of less than 6V (at 1KHz) between terminals.	Meet specified value
Surge Current Capacity	1.2/50μs & 8/20μs, 500A, ±5 times, interval 60s.	No crack and no failures
Surge Voltage Capacity	10/700μs, 2000V, ±5 times, interval 60s.	No crack and no failures
Cold Resistance	-40±3 $^\circ\!\mathrm{C}(1000hrs)$ / room temp., normal humidity(4hrs) , measure the properties.	Features are conformed to rated spec.
Heat Resistance	$125\pm2^{\circ}C(1000hrs)$ / room temp., normal humidity(4hrs) , measure the properties.	Features are conformed to rated spec.
Humidity Resistance	After 85±2℃, 85% RH (1000hrs)/room temp., normal humidity(4hrs) cycle, measure the properties.	Features are conformed to rated spec.
Temperature Cycle	25 times repetition of cycle -40±3℃(30Min.), room temp., (4 Min.), 125±2℃(30 Min.), room temp., normal humidity (4hrs).	Features are conformed to rated spec.
Solder Ability	Apply flux and immerse in molten solder, up to the point of 3mm from the body, for 5 sec. (265±5℃). Wash the lead wire and check for soldering adhesion.	Lead wire is evenly covered by solder
Solder Heat	Lead wire is dipped up to the point of 2mm from the body, into $265\pm5^{\circ}C$ solder for $10\pm1$ sec. And measure the properties.	Conformed to rated spec.
Pull Strength	Apply 2.5kg load for 10sec.	Lead shall not pull out to snap
Flexural Strength	Bend lead wire at the point of 2mm from body under 0.25 load and back to its original point. Repeat 1 time.	Lead shall not pull out to snap



## **Recommended Soldering Conditions**



1) Time shown in the above figures is measured from the point when chip surface reaches temperature.

2) Temperature difference in high temperature part should be within 110  $^\circ\!\mathbb{C}.$ 

3) After soldering, do not force cool, allow the parts to cool gradually.

#### Cleaning

When using ultrasonic cleaning, the board may resonate if the output power is too high. Since this vibration can cause cracking or a decrease in the adherence of the termination, we recommend that you use the conditions below.

Frequency: 40kHz max.

Output power: 20W/liter

Cleaning time: 5 minutes max.



# **Packaging Specification**

Таре	Symbol	Dimension (mm)	
	W	52.0±1.5	
	Р	5.0±0.5	
	L1-L2	1.0max.	
	Т	6.0±1.0	
	Z	1.2max.	
	R	Terminals must not project from tape	
	t	3.2max.	
	S	0.8max.	
	D	Ф2.5max.	
	D1	Φ0.5±0.05	
	L	4.5max.	
Inner Box	А	74.0±5.0	
	В	77.0±5.0	
	С	252.0±5.0	
	Quantity: 5000pcs		